



PF1000 PATHFINDER DIGITAL HOT METAL DETECTOR (HMD) SCANNER



The PF1000 PATHFINDER is available with either air coolant chamber venting as air purge or alternatively with water coolant chamber and separate air purge.

Three Models: PF1015 with 1 °x 15° Scan

PF1022 with 2° x 22° Scan PF1033 with 3° x 33° Scan

MAIN FEATURES

- Bar display of product pass line
- . 110 VAC & 24 VDC connection in one unit
- Operates by signal comparison
- Hot scale and steam has no effect
- No motor driven rotating mirror
- Adjustable 1 250 ms response time
- . Continuous & remote self-test
- Relay and Opto-isolated outputs
- NPN / PNP Transistor Output when 24 VDC


General Description

The PATHFINDER Scanner utilizes the latest microprocessor technology to ensure precise reliable detection.

Whereas old style HMD's purely detect the hot product above pre-set thresholds, the PATHFINDER Scanner operates by microprocessor comparison of the background and hot product signal. Neither static hot scale or steam in the field of view causes false triggering. Furthermore, lens contamination will not raise its trip level.

While static analogue HMD's utilize single diode detection and Rotary Scanners incorporate rotating mirrors, the PATHFINDER Scanner utilizes a digitally scanned InGaAs Diode Array. This technology removes the maintenance associated with Rotary Scanners yet provides the high reliability and accuracy associated with Scanners.

Microprocessor technology provides exceptionally fast and accurate detection of Rod or Strip leading/trailing edge where wide variations of IR signal are present. Response times are digitally adjusted by locking timers. To assist in alignment product path duplicated by an LED Bar Display which also used to indicate adjustments to precise values.



Red LED's - Hot product and setting levels

Green LED - Power & fault

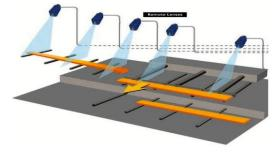
Upper setting switch

Yellow LED - Delay time set

Yellow LED - Control margin set

Lower setting switch

Yellow LED - Amplification



Rear Bar Display

Red LED's indicate location of hot product Scanner is in Operating Mode or pre-set levels when in Adjustment mode.

Yellow LED's are on in self-test mode. Top and bottom Yellow LED's mimic outputs – except when adjusting a setting or when in self-test mode

MODULOC® Technology - The Total Sensor Solution

A Rotalec Group Company

Group Head Office Quebec, Canada E: <u>Info@rotalec.com</u> T: 514-341-3685 Manufacturing & International Sales
Hertfordshire, England
E: sales@moduloc-intl.com
T: +44 (0) 845-873-6501

USA Office
Minneapolis MN55344
E: sales@moduloc-usa.com
Tel: 952-238-8453

Dimensions

Housing: Aluminium AL6, Oven baked blue paint

Housing Rating: IEC IP66, DIN, 89011

Weight w/o Cable: 1.9 Kg Connector: IP65 Plug/Socket

Air & Water Specifications

Air Pressure: 1 cu ft./min at 5 psi for normal conditions

5 cu ft./min at 15 psi for severe conditions

Water Pressure: 5 to 10 PSI

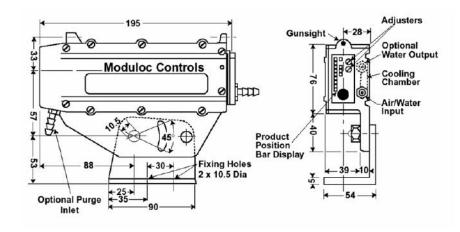
Water Volume: Regulate between 0.2 - 0.3 litres/min.

Water Temp.: For Ambient Temperature up to 65°C use ambient

water below 20°C

For Ambient Temperature up to 70°C use water

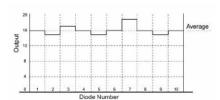
chilled to 5°C



General Specifications

Scheral Opcomoditions			
Typical Detection	10mm Rod at 350°C from 2 meters and 50mm Bar at 350°C from 4 meters.	Supply Voltage	110 VAC ± 15% 50/60 Hz and 24 VDC +10%, -15%
Sensing Elements	Electronically Scanned Germanium Diodes	Power Consumption	5 VA
Scan Rate	1,200 Scans/Sec.	Operating Temperature	-10°C to +50°C without air cooling, to 60°C with air cooling & to 70°C with water cooling
Min Product Temp.	300°C	Remote Self Check	Remotely Energized - Continuous Test
Product Position Display	10 LED Bar Display	Continuous Self Check	Opto-isolated Outputs (+) & (-)
Scanning Angle:	Standard: 1° x 15° Optional: 2° x 22°, 3° x 35°;	Output (1)	Reed Relay Output (N/O) 240 VAC, 1A, 20W - 4 msec. response
Detection Technique	Differential comparison between background and hot product.	Output (2)	Opto-isolated Output 300 V, 150 mA, 20mW - 2 msec. response
Response Time:	1- 250 msec. digitally adjustable locking timers	Output (3)	NPN & PNP Outputs 400 mA, 45 V, 2A peak

The PF1000 PATHFINDER Digital Hot Metal Detector (HMD) Scanner is now available with an optional RS232 or RS422/RS485 serial interface.



Background IR Signal


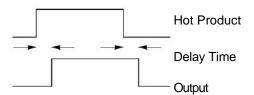


Chart illustrating signal from typical hot background

The hot product is detected by reference to an appropriate site-adjusted control margin (stored in Non-Volatile memory) that ensures sufficient gap between background IR signal and the IR radiating from the product.

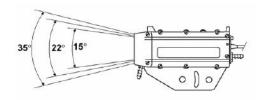


Delay Timer Function

Outputs delayed from the detection of leading and trailing edge by 10 digitally adjustable preset delay times from 1msec. to 250 msec. Set delay time indicated by relative high/

Chart illustrating signal from passing hot product

This chart illustrates the control margin. Where the background IR is uniform then the control margin can be set to a lower figure. Any hot product passing needs to give a signal that exceeds the set point.



Scanning Angle Options

MODULOC® Technology - The Total Sensor Solution



We reserve the right to alter specifications without prior notice. Specifications without tolerances are typical values. Your Local Sales Representative:





Bul. PF1000-2015-09